
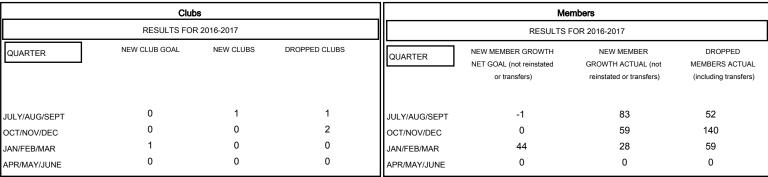


## MONTHLY MEMBERSHIP PROGRESS REPORT

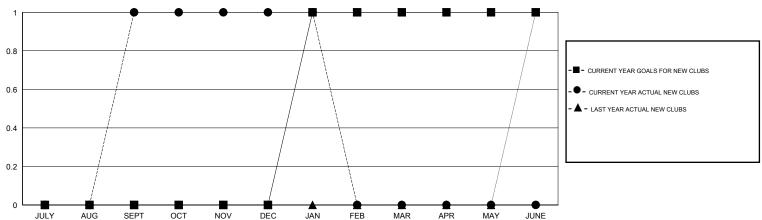
District 2 S1

Results as of: 1/31/2017

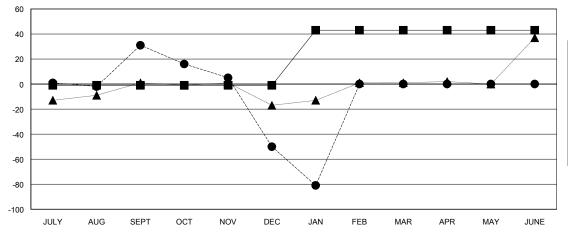




## GOALS AND ACTUAL NEW CLUBS CUMULATIVE



## GOALS AND ACTUAL MEMBERS CUMULATIVE



-■-	NEW MEMBER GROWTH NET GOAL	
. • -	NEW MEMBER GROWTH ACTUAL	

- A - LAST YEAR MEMBERSHIP ACTUAL

DROPPED CLUBS: 3	
DROPPED MEMBERS	
DECEASED	15
CLUB CANCELLED	15
OTHER	221
TOTAL	251

35 CLUBS OF 55 ADDED 1 OR MORE NEW MEMBERS	GENDER DIST	TRIBUTION 1,254 (73.63%) 449 (26.37%)	
	TOTAL FAMILY UNIT MEMBERS		22

CLICK HERE FOR CUMULATIVE

MEMBERSHIP DATA

FAMILY MEMBERS

TOTAL FAMILY UNIT MEMBERS 226

FAMILY MEMBERS PAYING HALF 115

DUES